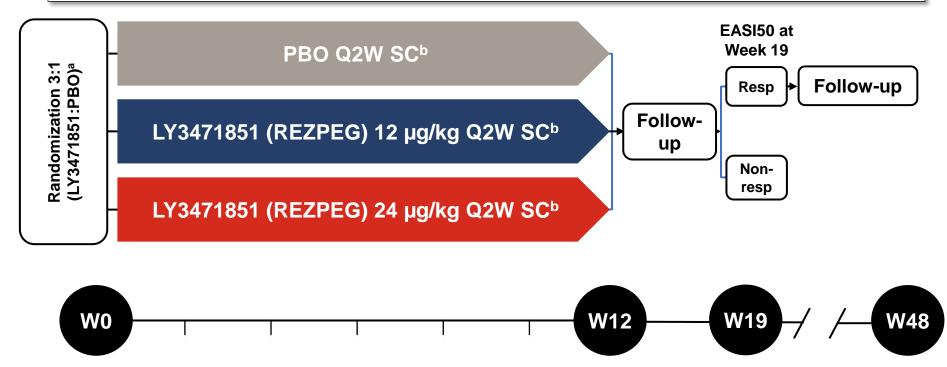
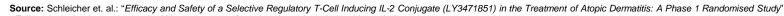


REZPEG Phase 1b, Double-Blind, Placebo-Controlled Study (NCT04081350) of Patients With Atopic Dermatitis

Key Eligibility Criteria

- Aged 18-70 years
- Moderate-to-severe AD involving ≥10% body surface area in the affected skin
- History of inadequate response or intolerance to topical medications
- vIGA-AD™ ≥3
- Eczema Area and Severity Index (EASI) ≥16





 $^{^{\}rm a}$ Full study design is not shown; the LY3471851 10 $\mu g/kg$ cohort is not included in this analysis

b Total of 7 doses/patient

Phase 1b Study of REZPEG in Atopic Dermatitis: Statistical Methodology and Independent Statistical Audit

Corrected Efficacy Assessments

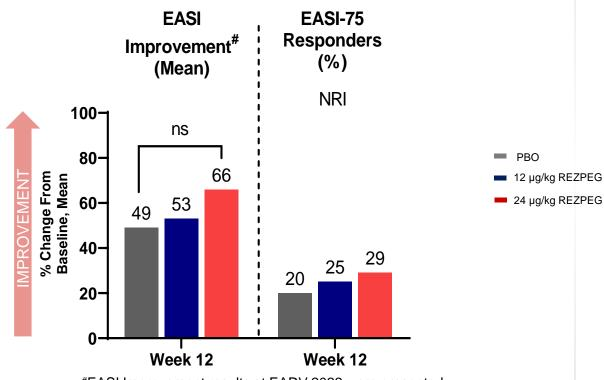
- Change from baseline in Eczema Area Severity Index (EASI)
- Proportion of patients who achieved at least 75% improvement from baseline in EASI score (EASI-75)

Statistical Analyses

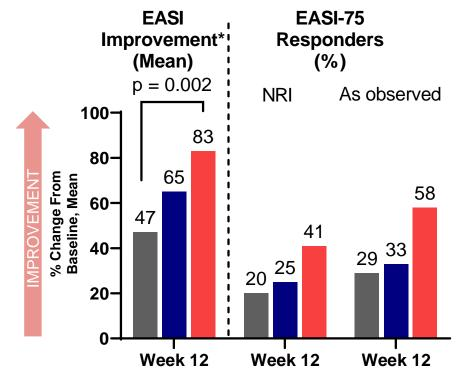
- EADV 2022 presentation and the independent statistical audit were from interim data cutoff of May 10, 2022.
- EASI-75 response rates are calculated using non-responder imputation (NRI) methodology for missing data **and also** as a proportion of patients who had a disease assessment observed at 12 weeks (as observed).
- Independent statistical verification was conducted on EASI Score and EASI-derived parameters.
 Continuous endpoint of EASI percent change from baseline was calculated by an independent statistical audit from observed data using a mixed model for repeated measures (MMRM) to generate LS means and the p value, as specified in the statistical analysis plan (SAP) defined in the protocol.
- Data was corrected by an independent statistical audit with the 72-point EASI Score and included data from three patients in the database that were previously excluded from the EADV 2022 analyses.

Phase 1b Study of REZPEG in Atopic Dermatitis: Mean % Improvement in EASI Score and EASI-75 Responder Rate at Week 12

Erroneous Data Schleicher et. al., EADV 2022



#EASI Improvement results at EADV 2022 were presented as observed mean percent change from baseline



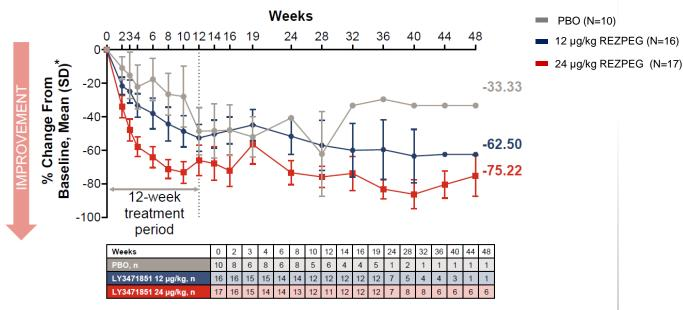
- 72-point EASI score utilized
- · All patients in the database included in the analysis
- *EASI Improvement results are least squares (LS) mean percent change from baseline obtained from MMRM as specified in the statistical analysis plan (SAP) defined in the protocol

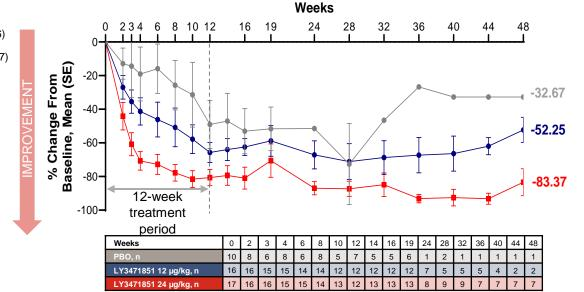


Phase 1b Study of REZPEG in Atopic Dermatitis: Percent Change From Baseline of Observed EASI Score

Erroneous Data Schleicher et. al., EADV 2022

Corrected Data from Independent Statistical Audit August 7, 2023





Note: n=number of patients with assessments at the visit

- 72-point EASI score utilized
- · All patients in the database included in the analysis

Note: n=number of patients with assessments at the visit

*EADV 2022 chart was labeled as Mean (SD), however the labeling was incorrect and should have been Mean (SE)

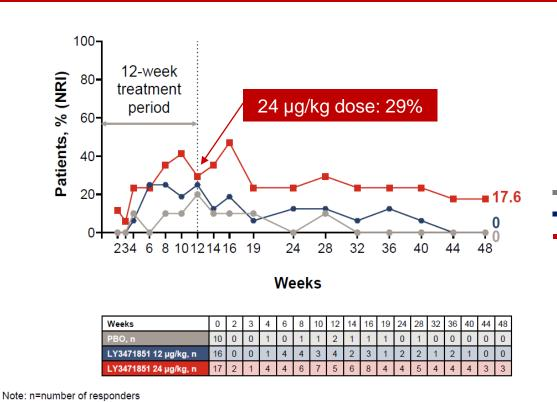


LY3471851 (NKTR-358, Rezpegaldesleukin, Rezpeg)

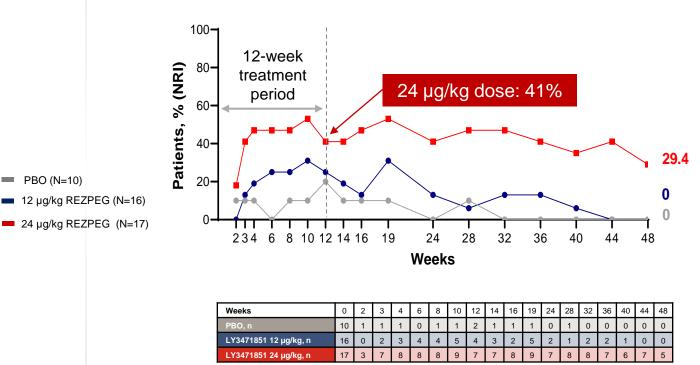
Phase 1b Study of REZPEG in Atopic Dermatitis: **EASI-75 Responders**

PBO (N=10)

Erroneous Data Schleicher et. al., EADV 2022



Corrected Data from Independent Statistical Audit August 7, 2023



Note: n=number of responders

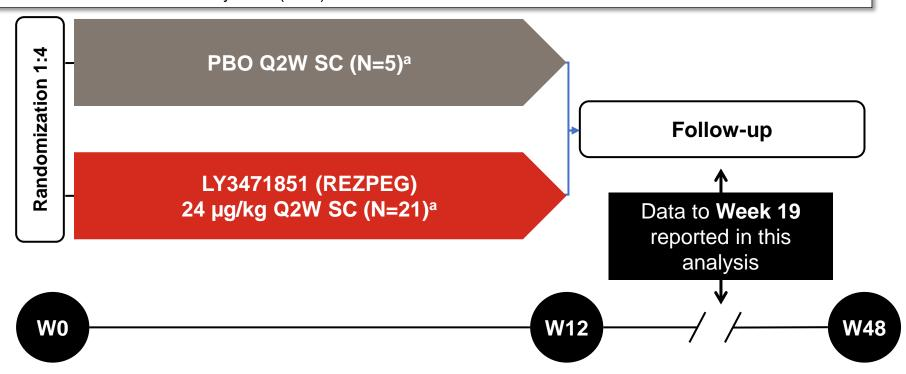
- 72-point EASI score utilized
- All patients in the database included in the analysis



REZPEG Phase 1b, Double-Blind, Placebo-Controlled Study (NCT04081350) of Patients with Psoriasis

Key Eligibility Criteria

- Aged 18-70 years
- Plaque psoriasis involving ≥10% body surface area in the affected skin^a
- Candidates for systemic therapy or phototherapy
- At least 2 similar and evaluable lesions
- Static Physician's Global Assessment (sPGA) score ≥3
- Psoriasis Area and Severity Index (PASI) ≥12





Phase 1b Study of REZPEG in Psoriasis: Statistical Methodology and Independent Statistical Audit

Corrected Efficacy Assessments

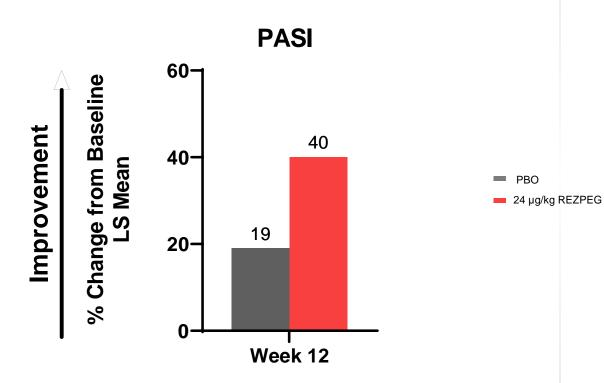
- Change from Baseline in Psoriasis Area and Severity Index (PASI)
- Proportion of patients who achieved at least 50% improvement from baseline in PASI score (PASI-50)
- Proportión of patients who achieved at least 75% improvement from baseline in PASI score (PASI-75)

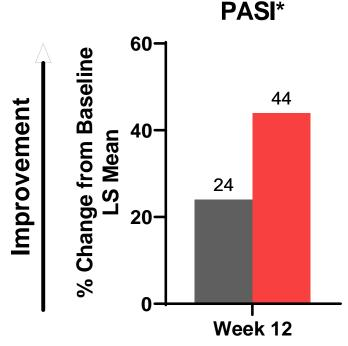
Statistical Analyses

- EADV 2022 presentation and the independent statistical audit were from the final study dataset.
- PASI-50 or PASI-75 response rates are presented using non-responder imputation (NŘI) methodology (NRI) for missing data <u>and also</u> as a proportion of patients who had a disease assessment observed at 12 weeks (as observed).
 - Response rates for PASÍ-50 & PASI-75 were calculated using an adjusted intent to treat (ITT) population with placebo (n=5) and Rezpeg (n=19) at Week 12 (Forman et al. EADV2022).
- Independent statistical verification was conducted on PASI Score and PASI-derived parameters.
 Continuous endpoint of PASI percent change from baseline was calculated by an independent statistical audit from observed data using a mixed model for repeated measures (MMRM) to generate LS means, as specified in the statistical analysis plan (SAP) defined in the protocol.
- Data was corrected by an independent statistical audit with the 72-point PASI Score.

Phase 1b Study of REZPEG in Psoriasis: PASI Percent Change From Baseline at Week 12

Erroneous Data Forman et. al., EADV 2022



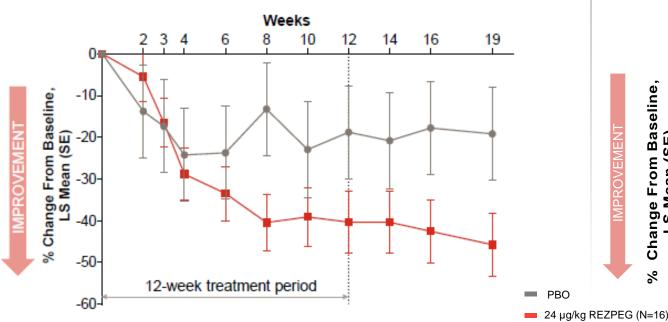


- 72-point EASI score utilized
- All patients in the database included in the analysis
- *PASI Improvement results are least squares (LS) mean percent change from baseline obtained from MMRM as specified in the statistical analysis plan (SAP) defined in the protocol

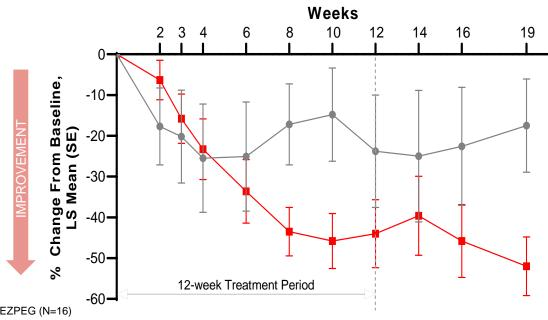


Phase 1b Study of REZPEG in Psoriasis: PASI LS Mean Percent Change From Baseline

Erroneous Data Forman et. al., EADV 2022



Weeks	2	3	4	6	8	10	12	14	16	19
PBO, n/N	5/5	5/5	5/5	5/5	5/5	4/5	5/5	4/5	5/5	5/5
LY3471851 24 µg/kg, n/N	18/21	17/21	14/21	13/21	12/21	11/21	11/21	11/21	11/21	11/21



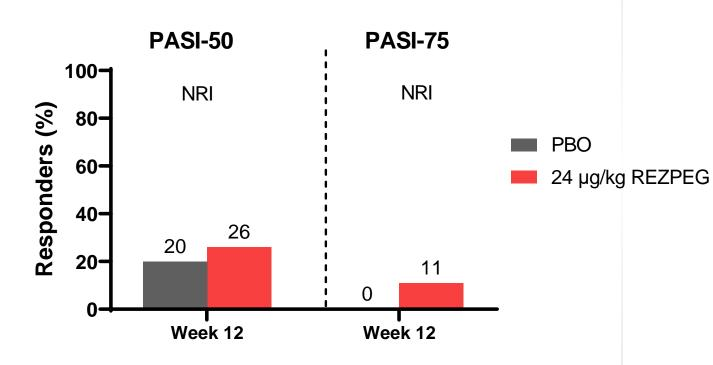
Weeks	2	3	4	6	8	10	12	14	16	19
PBO, n/N	5/5	5/5	5/5	5/5	5/5	4/5	5/5	4/5	5/5	5/5
LY3471851 24 µg/kg, n/N	18/21	17/21	14/21	13/21	12/21	11/21	11/21	11/21	11/21	11/21

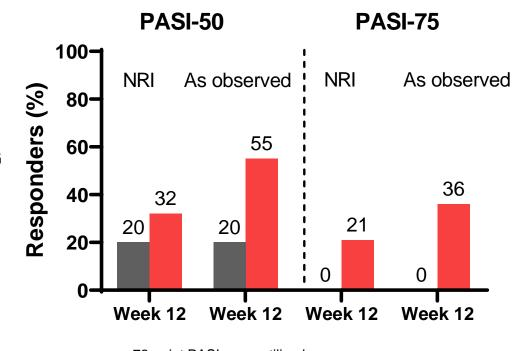
- 72-point PASI score utilized
- All patients in the database included in the analysis



Phase 1b Study of REZPEG in Psoriasis: PASI-50 and PASI-75 Responders at Week 12

Erroneous Data Forman et. al., EADV 2022









APPENDIX



Calculating Eczema Area and Severity Index (EASI)

Severity Score
Grade each sign on
a scale:
0=clear/none 1=mild 2=moderate 3=severe

Area Score									
% Involvement	0	1-9%	10-29%	30-49%	50-69%	70-89%	90-100%		
Area Score	0	1	2	3	4	5	6		

EASI Calculator (Adults)								
Body Region	Erythema (0-3)	Edema/ Papulation (0-3)	Excoriation (0-3)	Lichenification (0-3)	Area Score (0-6)	Multiplier	Score	
Head/Neck	(+	+	+)	x	x 0.1		
Trunk	(+	+	+)	х	х 0.3		
Upper Extremities	(+	+	+)	х	x 0.2		
Lower Extremities	(+	+	+)	x	x 0.4		
The final EASI score is the sum of the 4 region scores (0-72):								

- Eczema Area and Severity Index (EASI) is a composite score that measures disease severity in patients with atopic dermatitis
- The extent of body area involvement is incorporated into EASI via the "Area Score" for each body region
- The Area Score is further modified by a "multiplier" to account for the body surface area represented by that region



Calculating Psoriasis Area and Severity Index (PASI)

Plaque characteristic	Lesion score	Head	Upper Limbs	Trunk	Lower Limbs			
Erythema	0 = None 1 = Slight							
Induration/Thickness	2 = Moderate							
Scaling	3 = Severe 4 = Very severe							
Add together each of the 3 scores for each body region to give 4 separate sums (A).								
Lesio	n Score Sum (A)							

Percentage area affected	Area score	Head	Upper Limbs	Trunk	Lower Limbs				
Area Score (B) Degree of involvement as a percentage for each body region affected (score each region with score between 0-6)	0 = 0% 1 = 1% - 9% 2 = 10% - 29% 3 = 30% - 49% 4 = 50% - 69% 5 = 70% - 89% 6 = 90% - 100%								
Multiply Lesion Score	Multiply Lesion Score Sum (A) by Area Score (B), for each body region, to give 4 individual subtotals (C).								
	Subtotals (C)								
Multiply each of the Subto	Multiply each of the Subtotals (C) by amount of body surface area represented by that region, i.e. x 0.1 for head, x 0.2 for upper body, x 0.3 for trunk, and x 0.4 for lower limbs.								
Body Surface Area		x 0.1	x 0.2	x 0.3	x 0.4				
	Totals (D)								
Add together each of the scores for each body region to give the final PASI Score.									

- Psoriasis Area and Severity Index (PASI) is a composite score that measures disease severity in patients with psoriasis
- The extent of body area involvement is incorporated into PASI via the "Area Score" for each body section
- The Area Score is further modified by a "multiplier" to account for the body surface area represented by that region

